

(A Tata Power & Odisha Govt. joint venture)
2nd Floor, IDCO Tower, Janpath Bhubaneshwar, Odisha 751022

NIT No.: TPCODL/P&S/119/2020-21

OPEN TENDER NOTIFICATION

FOR

Rate Contract For Supply of 11kV AB Switch Male Female contacts

Tender Enquiry No.: TPCODL/P&S/119/20-21

Due Date for Bid Submission: 02-Nov-2020 [15:00 Hrs.]

TP Central Odisha Distribution Limited
(A TATA Power and Odisha Government Joint Venture)
Procurement & Stores Department,
2nd Floor, IDCO Towers, Janpath, Bhubaneswar – 751022



(A Tata Power & Odisha Govt. joint venture) 2nd Floor, IDCO Tower, Janpath Bhubaneshwar, Odisha 751022

NIT No.: TPCODL/P&S/119/2020-21

CONTENTS OF THE ENQUIRY

| S. NO. | PARTICULARS | | |
|---------|--|--|--|
| 1. | Event Information | | |
| 2. | Submission of Bid Documents | | |
| 3. | Bid Opening & Evaluation process | | |
| 4. | Evaluation Criteria | | |
| 5. | Award Decision | | |
| 6. | Order of Preference/Contradiction | | |
| 7. | Post Award Contract Administration | | |
| 8. | Specifications and Standards | | |
| 9. | General Conditions of Contract | | |
| 10. | Safety | | |
| Annexur | Annexures | | |
| I | Annexure I – Schedule of Items | | |
| II | Annexure II – Technical Specifications | | |
| III | Annexure III – Schedule of Deviations | | |
| IV | Annexure IV – Schedule of Commercial Specifications | | |
| V | Annexure V – Document Check List | | |
| VI | Annexure VI – Acceptance Form for Participation in Reverse Auction Event | | |
| VII | Annexure VII – Scope of Work and Service Level Agreement | | |
| VIII | Annexure VIII – General Condition of Contract | | |
| IX | Annexure IX - Safety Policy and Safety Terms and Conditions | | |
| Х | Annexure X – Tata Code of Conduct (TCoC) | | |
| XI | Annexure XI - Environment & Sustainability Policy | | |



(A Tata Power & Odisha Govt. joint venture)
2nd Floor, IDCO Tower, Janpath Bhubaneshwar, Odisha 751022

NIT No.: TPCODL/P&S/119/2020-21

1.0 Event Information

1.1. Scope of work

Open Tenders are invited from interested and eligible Bidders for-

| S. No. | Description | EMD Amount (Rs.) | Tender Fee* (Rs.) |
|-----------|---|------------------|----------------------|
| 1. | One Year Rate Contract for Supply of 11kV AB Switch Male-Female Contacts. | 6,00,000 | 5,000 |

^{*}inclusive of GST

1.2. Availability of Tender Documents

Non-transferable tender documents may be purchased by interested eligible bidders from address given below, on submission of written application to the under mentioned and upon payment of non-refundable Tender Fee.

Chief (Procurement & Stores)

TP Central Odisha Distribution Limited 2nd Floor, IDCO Towers, Janpath, Bhubaneswar – 751022

Tender documents may be downloaded by interested eligible bidders from TPCODL website www.tpcentralodisha.com with effect from 16 October 2020. In the event of detailed tender documents are downloaded from TPCODL website, the Tender Fee shall be compulsorily submitted either online through NEFT/RTGS or demand draft/ Banker's cheque drawn in favor of "TP Central Odisha Distribution Limited", payable at Bhubaneswar only. Any such bid submitted without this Fee shall be rejected.

Bidders are requested to visit TPCODL website www.tpcentralodisha.com regularly for any modification/ clarification to the bid documents.

1.3. Calendar of Events

| (a) | Date of sale/ availability of tender documents from TPCODL Website | From 16.10.2020 Onwards |
|-----|---|--|
| | Date by which Interested and Eligible Bidder to pay Tender Fee and confirm participation. | 22.10. 2020, 15:00 Hrs |
| (b) | Date & Time of Pre-Bid Meeting (if any) | Not Applicable |
| (c) | Last Date of receipt of pre-bid queries, if any | 26.10.2020; 15:00 Hours |
| (d) | Last Date of Posting Consolidated replies to all the pre-bid queries as received | 28.10.2020 |
| (e) | Last date and time of receipt of Bids | 02.11.2020; 15:00 Hours |
| (f) | Date & Time of Opening of Technical Bids | Participating Bidders will get mail intimation from E-Tender portal (Ariba) when |



(A Tata Power & Odisha Govt. joint venture)
2nd Floor, IDCO Tower, Janpath Bhubaneshwar, Odisha 751022

NIT No.: TPCODL/P&S/119/2020-21

| | their Technical Bids are opened |
|--|---------------------------------|
| | |

Note :- In the event of last date specified for submission of bids and date of opening of bids is declared as a closed holiday for TPCODL's office, the last date of submission of bids and date of opening of bids will be the day following working day at appointed times.

1.4 Mandatory documents required along with the Bid

- 1.4.1 EMD of requisite value and validity
- 1.4.2 Tender Fee in case the tender is downloaded from website
- 1.4.3 Requisite Documents for compliance to Qualification Criteria mentioned in Clause 1.7.
- 1.4.4 Drawing, Type Test details along with a sample of each item as specified at Annexure I (as applicable)
- 1.4.5 Duly signed and stamped 'Schedule of Deviations' as per Annexure III on bidder's letter head.
- 1.4.6 Duly signed and stamped 'Schedule of Commercial Specifications' as per Annexure IV on bidder's letter head.
- 1.4.7 Proper authorization letter/ Power of Attorney to sign the tender on the behalf of bidder.
- 1.4.8 Copy of PAN, GST, PF and ESI Registration (In case any of these documents is not available with the bidder, same to be explicitly mentioned in the 'Schedule of Deviations')

Please note that in absence of any of the above documents, the bid submitted by a bidder shall be liable for rejection.

1.5. Deviation from Tender

Normally, the deviations to tender terms are not admissible and the bids with deviation are liable for rejection. Hence, the bidders are advised to refrain from taking any deviations on this Tender. Still in case of any deviations, all such deviations shall be set out by the Bidders, clause by clause in the 'Annexure III - Schedule of Deviations' and same shall be submitted as a part of the Technical Bid.

1.6. Right of Acceptance/Rejection

Bids are liable for rejection in absence of following documents:-

- i. EMD of requisite value and validity
- ii. Tender fee of requisite value
- iii. Price Bid as per the Price Schedule mentioned in Annexure I (BOQ)
- iv. Necessary documents against compliance to Qualification Requirements mentioned at Clause 1.7 of this Tender Document
- v. Filled in Schedule of Deviations as per Annexure III
- vi. Filled in Schedule of Commercial Specifications as per Annexure IV
- vii. Receipt of Bid within the due date and time

TPCODL reserves the right to accept/reject any or all the bids without assigning any reason thereof.

1.7 Qualification Criteria

Qualification Requirements attached with Tender Document



(A Tata Power & Odisha Govt. joint venture)
2nd Floor, IDCO Tower, Janpath Bhubaneshwar, Odisha 751022

NIT No.: TPCODL/P&S/119/2020-21

1.8. Marketing Integrity

We have a fair and competitive marketplace. The rules for bidders are outlined in the General Condition of Contracts. Bidders must agree to these rules prior to participating. In addition to other remedies available, TPCODL reserves the right to exclude a bidder from participating in future markets due to the bidder's violation of any of the rules or obligations contained in the General Condition of Contracts. A bidder who violates the market place rules or engages in behavior that disrupts the fair execution of the marketplace, may result in restriction of a bidder from further participation in the marketplace for a length of time, depending upon the seriousness of the violation. Examples of violations include, but are not limited to:

- Failure to honor prices submitted to the marketplace
- Breach of terms as published in TENDER/NIT

1.9. Supplier Confidentiality

All information contained in this tender is confidential and shall not be disclosed, published or advertised in any manner without written authorization from TPCODL. This includes all bidding information submitted to TPCODL. All tender documents remain the property of TPCODL and all suppliers are required to return these documents to TPCODL upon request. Suppliers who do not honor these confidentiality provisions will be excluded from participating in future bidding events.

2.0 Evaluation Criteria

- The bids will be evaluated technically on the compliance to tender terms and conditions
- The bids will be evaluated commercially on the overall all-inclusive lowest cost on line-item basis as calculated in Schedule of Items [Annexure I]. TPCODL however, reserves right to split the order line item wise and/or quantity wise among more than one Bidder. Hence all bidders are advised to quote their most competitive rates against each line item.
- Bidder has to mandatorily quote against each item of Schedule of Items [Annexure I].
 Failing to do so, TPCODL may reject the bids.

NOTE: In case a new bidder is not registered with TPCODL, factory inspection and evaluation shall be carried out to ascertain bidder's manufacturing capability and quality procedures. However TPCODL reserves the right to carry out factory inspection and evaluation for any bidder prior to technical qualification.

In case a bidder is found as Disqualified in the factory evaluation, their bid shall not be evaluated any further and shall be summarily rejected. The decision of TPCODL shall be final and binding on the bidder in this regard.

- 2.1 Price Variation Clause: The prices shall remain firm during the entire contract period.
- 2.2 Quantity variation Clause: There will not be any guarantee on quantity of job. Job has to be carried out on as and when required basis order from TPCODL on the quantity to be specified in the order.

3.0 Submission of Bid Documents

3.1 Bid Submission

Bidders are requested to submit their offer in line with this Tender document through etendering process. Please note all future correspondence regarding the tender, bid submission, bid submission date extension, Pre-bid query etc. will happen only through TPCODL E-Tender system (Ariba). No e-mail or verbal correspondence will be responded.



(A Tata Power & Odisha Govt. joint venture)
2nd Floor, IDCO Tower, Janpath Bhubaneshwar, Odisha 751022

NIT No.: TPCODL/P&S/119/2020-21

All communication will be done strictly with the bidder who have done the above step to participate in the Tender.

Bids shall be submitted in 3 (three) parts:

FIRST PART: "EMD" as applicable shall be submitted. The EMD shall be <u>valid for 210 days</u> from the due date of bid submission in the form of BG / Bank Draft / Bankers Pay Order (issued from a Scheduled Bank) online NEFT/ RTGS transfer favoring 'TP Central Odisha Distribution Limited' payable at Bhubaneswar. The EMD has to be strictly in the format as mentioned in General Condition of Contract, failing which it shall not be accepted by TPCODL and the bid as submitted shall be liable for rejection. A separate non-refundable tender fee of stipulated amount also needs to be transferred online through NEFT/ RTGS in case the tender document is downloaded from our website.

TPCODL Bank Details for transferring Tender Fee and EMD is as below:

Account Name: TP CENTRAL ODISHA DISTRIBUTION LIMITED

Bank Name: SBI, IDCO Towers, Bhubaneswar

Bank Account No.: 10835304915

IFSC Code: SBIN0007891

Note- EMD is preferred in form of Bank Guarantee and to be delivered at the following address. However, in view of present situation if Bidder is finding it difficult to make and submit BG for EMD amount, they can do online transfer of EMD amount in the above mentioned Account and submit proof of the same as part of Bid Submission.

Please note that in such case, Tender Fee and EMD should be strictly 2 separate transactions.

Please note as return of EMD from Bank Account is non-standard practice the same may take more time than return of EMD BG.

EMD Original Hard Copy shall be delivered at the following address in Envelope clearly indicating Tender Reference/ Enquiry Number, Name of Tender and Bidder Name

Chief (Procurement & Stores)
TP Central Odisha Distribution Limited
2nd Floor, IDCO Towers, Janapath, Bhubaneswar- 751022

SECOND PART: "TECHNICAL BID" shall contain the following documents:

- a) Documentary evidence in support of qualifying criteria
- b) Technical literature/GTP/Type test report etc. (if applicable)
- c) Qualified manpower (if available)
- d) Testing facilities (if applicable)
- e) No Deviation Certificate as per the Annexure III Schedule of Deviations
- f) Acceptance to Commercial Terms and Conditions viz. Delivery schedule/period, payment terms etc. as per the Annexure IV Schedule of Commercial Specifications.
- g) Quality Assurance Plan/Inspection Test Plan for supply items (if applicable)

The technical / un-priced commercial bid shall be properly indexed and is to be submitted in Soft Copy though E-Tender system of Tata Power. Hard Copy of Technical Bids need not be submitted.

Second Part has to be submitted through E-Tender System Only.



(A Tata Power & Odisha Govt. joint venture)
2nd Floor, IDCO Tower, Janpath Bhubaneshwar, Odisha 751022

NIT No.: TPCODL/P&S/119/2020-21

THIRD PART: "PRICE BID" shall contain only the price details and strictly in format as mentioned in Annexure I along with explicit break up of basic prices, Taxes & duties, Freight etc. In case any discrepancy is observed between the item description stated in Schedule of Items mentioned in the tender and the price bid submitted by the bidder, the item description as mentioned in the tender document (to the extent modified through Corrigendum issued if any) shall prevail.

Price Bid is to be submitted in soft copy through TPCODL E-Tendering system (Ariba) only. Hard copy of Price Bid not be submitted.

The EMD in the form of Bank Draft / BG / Bankers Pay Order shall be submitted in original hard copy and then placed in sealed envelope which shall be clearly marked as below:

EMD

"Rate Contract for Supply of 11kV AB Switch Male-Female Contacts"

The Bid prepared by the Bidder, and all correspondence and documents relating to the Bid exchanged by the Bidder and the TPCODL, shall be written in the English Language. Any printed literature furnished by the Bidder may be written in another Language, provided that this literature is accompanied by an English translation, in which case, for purposes of interpretation of the Bid, the English translation shall govern.

SIGNING OF BID DOCUMENTS:

The bid must contain the name, residence and place of business of the person or persons making the bid and must be signed and sealed by the Bidder with his usual signature. The names of all persons signing should also be typed or printed below the signature.

The Bid being submitted must be signed by a person holding a Power of Attorney authorizing him to do so, certified copies of which shall be enclosed.

The Bid submitted on behalf of companies registered with the Indian Companies Act, for the time being in force, shall be signed by persons duly authorized to submit the Bid on behalf of the Company and shall be accompanied by certified true copies of the resolutions, extracts of Articles of Association, special or general Power of Attorney etc. to show clearly the title, authority and designation of persons signing the Bid on behalf of the Company. Satisfactory evidence of authority of the person signing on behalf of the Bidder shall be furnished with bid.

A bid by a person who affixes to his signature the word 'President', 'Managing Director', 'Secretary', 'Agent' or other designation without disclosing his principal will be rejected.

The Bidder's name stated on the Proposal shall be the exact legal name of the firm.



(A Tata Power & Odisha Govt. joint venture)
2nd Floor, IDCO Tower, Janpath Bhubaneshwar, Odisha 751022

NIT No.: TPCODL/P&S/119/2020-21

3.2 Contact Information

All the bidders are requested to send their pre-bid queries (if any) against this tender through e-mail within the stipulated timelines. The consolidated reply to all the queries received shall be posted on TPCODL website by the stipulated timelines as detailed in calendar of events.

Communication Details:

Name: Abrar Khan Contact No.: 9029009468

E-Mail ID: abrarkhan@tatapower.com

Senior General Manager (Procurement):

Name: Mr. Deba Prasad Dash

Contact No.: 9438297571

E-Mail ID: debaprasad.das@tpcentralodisha.com

3.3 Bid Prices

Bidders shall quote for the entire Scope of Supply/ work with a break up of prices for individual items and Taxes & duties. The bidder shall complete the appropriate Price Schedules included herein, stating the Unit Price for each item & total price with taxes, duties & freight up to destination at various sites of TPCODL. The all-inclusive prices offered shall be inclusive of all costs as well as Duties, Taxes and Levies paid or payable during the execution of the supply work, breakup of price constituents.

Applicable GST to be specified clearly.

The quantity break up shown else-where other than Price Schedule is tentative. The bidder shall ascertain himself regarding material required for completeness of the entire work. Any items not indicated in the price schedule but which are required to complete the job as per the Technical Specifications/ Scope of Work/ SLA mentioned in the tender, shall be deemed to be included in prices quoted.

3.4 Bid Currencies

Prices shall be quoted in Indian Rupees Only.

3.5 Period of Validity of Bids

Bids shall remain valid for 180 days from the due date of submission of the bid.

Notwithstanding clause above, the TPCODL may solicit the Bidder's consent to an extension of the Period of Bid Validity. The request and responses thereto shall be made in writing.

3.6 Alternative Bids

Bidders shall submit Bids, which comply with the Bidding documents. Alternative bids will not be considered. The attention of Bidders is drawn to the provisions regarding the rejection of Bids in the terms and conditions, which are not substantially responsive to the requirements of the bidding documents.

3.7 Modifications and Withdrawal of Bids

The bidder is not allowed to modify or withdraw its bid after the Bid's submission. The EMD as submitted along with the bid shall be liable for forfeiture in such event.



(A Tata Power & Odisha Govt. joint venture)
2nd Floor, IDCO Tower, Janpath Bhubaneshwar, Odisha 751022

NIT No.: TPCODL/P&S/119/2020-21

3.8 Earnest Money Deposit (EMD)

The bidder shall furnish, as part of its bid, an EMD amounting as specified in the tender. The EMD is required to protect TPCODL against the risk of bidder's conduct which would warrant forfeiture.

The EMD shall be denominated in any of the following form:

- Banker's Cheque/ Demand Draft/ Pay order drawn in favor of TP Central Odisha Distribution Limited payable at Bhubaneswar.
- Online transfer of requisite amount through NEFT/ RTGS.
- Bank Guarantee valid for 210 days after due date of submission.

The EMD shall be forfeited in case:

a) The bidder withdraws its bid during the period of specified bid validity.

Or

- b) The successful Bidder does not
 - a) accept the Purchase Order, or
 - b) furnish the required Performance Security Bank Guarantee

4 Bid Opening & Evaluation process

4.1. Process to be confidential

Information relating to the examination, clarification, evaluation and comparison of Bids and recommendations for the award of a contract shall not be disclosed to Bidders or any other persons not officially concerned with such process. Any effort by a Bidder to influence the TPCODL's processing of Bids or award decisions may result in rejection of the Bidder's Bid.

4.2. Technical Bid Opening

Bids will be opened at TPCODL Office, Bhubaneswar. All tender bids shall be opened internally by TPCODL. Presence of any bidder will not be allowed during bid opening process. Technical bid must not contain any cost information whatsoever.

First the envelope marked "EMD" will be opened. Bids without EMD/cost of tender (if applicable) of required amount/ validity in prescribed format, shall be rejected.

Next, the technical bid of the bidders who have furnished the requisite EMD will be opened, one by one.

4.3. Preliminary Examination of Bids/Responsiveness

TPCODL will examine the Bids to determine whether they are complete, whether any computational errors have been made, whether required sureties have been furnished, whether the documents have been properly signed, and whether the Bids are generally in order. TPCODL may ask for submission of original documents in order to verify the documents submitted in support of qualification criteria.

Arithmetical errors will be rectified on the following basis: If there is a discrepancy between the unit price and the total price per item that is obtained by multiplying the unit price and quantity, the unit price shall prevail and the total price per item will be corrected. If there is a discrepancy between the Total Amount and the sum of the total price per item, the sum of the total price per item shall prevail and the Total Amount will be corrected.



(A Tata Power & Odisha Govt. joint venture)
2nd Floor, IDCO Tower, Janpath Bhubaneshwar, Odisha 751022

NIT No.: TPCODL/P&S/119/2020-21

Prior to the detailed evaluation, TPCODL will determine the substantial responsiveness of each Bid to the Bidding Documents including production capability and acceptable quality of the Goods offered. A substantially responsive Bid is one, which conforms to all the terms and conditions of the Bidding Documents without material deviation.

Bid determined as not substantially responsive will be rejected by the TPCODL and may not subsequently be made responsive by the Bidder by correction of the non-conformity.

4.4. Techno Commercial Clarifications

Bidders need to ensure that the bids submitted by them are complete in all respects. To assist in the examination, evaluation and comparison of Bids, TPCODL may, at its discretion, ask the Bidder for a clarification on its Bid for any deviations with respect to the TPCODL specifications and attempt will be made to bring all bids on a common footing. All responses to requests for clarification shall be in writing and no change in the price or substance of the Bid shall be sought, offered or permitted owing to any clarifications sought by TPCODL.

4.5. Price Bid Opening

Price bids will be opened internally without the presence of any bidder representative. The EMD of the bidder withdrawing or substantially altering his offer at any stage after the technical bid opening will be forfeited at the sole discretion of TPCODL without any further correspondence in this regard.

4.6. Reverse Auctions

TPCODL reserves the right to conduct the reverse auction (instead of public opening of price bids) for the products/ services being asked for in the tender. The terms and conditions for such reverse auction events shall be as per the Acceptance Form attached as Annexure VI of this document. The bidders along with the tender document shall mandatorily submit a duly signed copy of the Acceptance Form attached as Annexure VI as a token of acceptance for the same.

5 Award Decision

TPCODL will award the contract to the successful bidder whose bid has been determined to be the lowest-evaluated responsive bid as per the Evaluation Criterion mentioned at Clause 2.0. The Cost for the said calculation shall be taken as the all-inclusive cost quoted by bidder in Annexure I (Schedule of Items) subject to any corrections required in line with Clause 3.2 above. The decision to place purchase order/LOI solely depends on TPCODL on the cost competitiveness across multiple lots, quality, delivery and bidder's capacity, in addition to other factors that TPCODL may deem relevant.

TPCODL reserves the rights to award contract to one or more bidders so as to meet the delivery requirement or nullify award decision without assigning any reason thereof.

In case any supplier is found unsatisfactory during delivery process, the award will be cancelled and TPCODL reserves right to award contract to other suppliers who are found fit.

6 Order of Preference/Contradiction

In case of contradiction in any part of various documents in tender, following shall prevail in order of preference:

- 1. Schedule of Items (Annexure I)
- 2. Post Award Contract Administration (Clause 7.0)
- 3. Submission of Bid Documents (Clause 3.0)
- 4. Scope of Work and SLA (Annexure VII)



(A Tata Power & Odisha Govt. joint venture)
2nd Floor, IDCO Tower, Janpath Bhubaneshwar, Odisha 751022

NIT No.: TPCODL/P&S/119/2020-21

- 5. Technical Specifications (Annexure II)
- 6. Acceptance Form for Participation in Reverse Auction (Annexure VI)
- 7. General Conditions of Contract (Annexure VIII)

7 Post Award Contract Administration

7.1. Special Conditions of Contract

- After finalization of tender, Order shall be issued to successful bidder. Prices shall remain firm.
- Business Associate (BA) shall submit applicable Performance Bank Guarantee as per GCC within 30 days of issuance of order. PBG applicable shall be 10% of Order Value. PBG submitted, shall be released after completion of applicable guarantee period plus one month.
- Guarantee applicable shall be as per technical specifications.
- BA shall submit GTP / Drawing within 2 weeks from issuance of contract for approval from TPCODL. In case BA does not get necessary approvals of drawing/GTP within mentioned / mutually agreed timelines, then TPCODL reserve the right to cancel issued contract and also reserve the right to forfeit EMD / PBG.
- Any change in statutory taxes, duties and levies during the contract period shall be borne by TPCODL.
- All the terms and conditions of TPCODL General Conditions of Contract shall be applicable.

7.2 Drawing Submission and Approval

The relevant drawings and GTPs need to be submitted as per special condition of contract mentioned in point no. 7.1

7.3 Delivery Timelines

As per attached scope of work.

7.4 Warranty Period

Applicable as per technical specification attached separately with this tender

7.5 Payment Terms

On completion of the installation work of the materials in good condition and certification of acceptance by TPCODL, BA shall submit the Bills / Invoices in original in the name of TP Central Odisha Distribution Limited to Invoice Desk.

The payment shall be released within 60 days from the date of submission of certified bills/invoices.

7.6 Climate Change

Significant quantities of waste are generated during the execution of project and an integrated approach for effective handling, storage, transportation and disposal of the same shall be adopted. This would ensure the minimization of environmental and social impact in order to combat the climate change. Please refer attached Environment Policy and Sustainability Policy, Annexure-XI for more details.



(A Tata Power & Odisha Govt. joint venture)
2nd Floor, IDCO Tower, Janpath Bhubaneshwar, Odisha 751022

NIT No.: TPCODL/P&S/119/2020-21

7.7 Ethics

TPCODL is an ethical organization and as a policy TPCODL lays emphasis on ethical practices across its entire domain. Bidder should ensure that they should abide by all the ethical norms and in no form either directly or indirectly be involved in unethical practice.

TPCODL work practices are governed by the Tata Code of Conduct which emphasizes on the following:

- We shall select our suppliers and service providers fairly and transparently.
- We seek to work with suppliers and service providers who can demonstrate that they share similar values. We expect them to adopt ethical standards comparable to our own.
- Our suppliers and service providers shall represent our company only with duly authorized written permission from our company. They are expected to abide by the Code in their interactions with, and on behalf of us, including respecting the confidentiality of information shared with them.
- We shall ensure that any gifts or hospitality received from, or given to, our suppliers or service providers comply with our company's gifts and hospitality policy.
- We respect our obligations on the use of third party intellectual property and data.

Bidder is advised to refer Tata Code of Conduct (TCOC) attached at Annexure X for more information.

Any ethical concerns with respect to this tender can be reported to the following e-mail ID:

purchase@cescoorissa.com / pkjain@tatapower.com

8 Specification and standards

As per Annexure.

9 General Condition of Contract

Any condition not mentioned above shall be applicable as per GCC attached along with this tender.

10 Safety

All jobs are this tender have to be executed strictly in compliance to the Safety terms and Conditions of TP Central Odisha Distribution Limited. Please refer attached Safety terms and conditions, Annexure-IX, for details. Violation of Safety norms will result in Penalty as mentioned in the above document.



(A Tata Power & Odisha Govt. joint venture)
2nd Floor, IDCO Tower, Janpath Bhubaneshwar, Odisha 751022

NIT No.: TPCODL/P&S/119/2020-21

ANNEXURE I

Schedule for Items (Price Bid)

| Sr.No. | Activity | Unit | Qty (Q) | Unit Rate (Rs.) (A) | Taxes (Rs.) (B) | Total All inclusive unit rate (C = A+B) | Total Amt. (Rs.) (Q x C) |
|--------|--|-------|------------|------------------------------|-----------------------|---|-----------------------------------|
| 1 | AB S/W 11KV TRIP POLE GANG OPE. 400A | SET | 3000 | | | | |
| 2 | CONTACT FEM&MALE ASSY 11KV 400A(VERT) | EA | 1000 | | | | |
| 3 | CONTACT FEM&MALE ASSY 11KV 200A(VERT) | EA | 1000 | | | | |
| 4 | CONTACT FEM&MALE ASSY 11KV 400A (HRZ) | EA | 4000 | | | | |
| 5 | CONTACT MALE&FEMALE 11KV 200A(HT) AB S/W | EA | 1000 | · | - | | |
| | | | | | | | |
| | | Total | | | | | |

NOTE:

- The quantities as mentioned above are indicative and for evaluation purpose only. Actual quantities may vary as per requirements during contract period & TPCODL shall place Release Orders (RO's) accordingly, as and when required.
- The overall period of the rate contract shall be for a period of 1 years and prices shall be firm till the validity of contract. Release order shall be issued as per requirement of TPCODL.
- The bids will be evaluated commercially on the overall lowest cost for each line item.
- The unit price with GST, is landed price FOR TPCODL Bhubaneswar / Cuttack Locations. Exact delivery location shall be specified in the Release Order.



(A Tata Power & Odisha Govt. joint venture)
2nd Floor, IDCO Tower, Janpath Bhubaneshwar, Odisha 751022

- The bidders are advised to quote prices strictly in the above format. Failing to do so, bids are liable for rejection.
- The bidder must fill each and every column of the above format. Mentioning "extra/inclusive" in any of the column may lead for rejection of the price bid.
- No cutting/ overwriting in the prices is permissible. No cutting/ overwriting in the prices is permissible.
- The bidders are advised to quote prices strictly in the format attached.



TP CENTRAL ODISHA DISTRIBUTION LIMITED (A Tata Power & Odisha Govt. joint venture) 2nd Floor, IDCO Tower, Janpath Bhubaneshwar, Odisha 751022

NIT No.: TPCODL/P&S/119/2020-21

ANNEXURE II

Technical Specifications

Attached:

1. Technical Specifications



(A Tata Power & Odisha Govt. joint venture)
2nd Floor, IDCO Tower, Janpath Bhubaneshwar, Odisha 751022

NIT No.: TPCODL/P&S/119/2020-21

ANNEXURE III

Schedule of Deviations

Bidders are advised to refrain from taking any deviations on this TENDER. Still in case of any deviations, all such deviations from this tender document shall be set out by the Bidders, Clause by Clause in this schedule and submit the same as a part of the **Technical Bid.**

Unless <u>specifically</u> mentioned in this schedule, the tender shall be deemed to confirm the TPCODL's specifications:

| S. No. | Clause No. | Tender Clause Details | Details of deviation with justifications |
|-----------|------------|-----------------------|--|
| | | | |
| | | | |
| | | | |
| | | | |

By signing this document we hereby withdraw all the deviations whatsoever taken anywhere in this bid document and comply to all the terms and conditions, technical specifications, scope of work etc. as mentioned in the standard document except those as mentioned above.

| Seal of the Bidder: | |
|---------------------|--|
| Signature: | |

Name:



(A Tata Power & Odisha Govt. joint venture) 2nd Floor, IDCO Tower, Janpath Bhubaneshwar, Odisha 751022

NIT No.: TPCODL/P&S/119/2020-21

ANNEXURE IV

Schedule of Commercial Specifications

(The bidders shall mandatorily fill in this schedule and enclose it with the offer Part I: Technical Bid. In the absence of all these details, the offer may not be acceptable.)

| S. No. | Particulars | Remarks |
|--------|---|------------------------------------|
| | | |
| 1. | Prices firm or subject to variation | Firm / Variable |
| | (If variable indicate the price variation | |
| | clause with the ceiling if applicable) | |
| 1a. | If variable price variation on clause given | Yes / No |
| 1b. | Ceiling | % |
| 1c. | Inclusive of GST | Yes / No (If Yes, indicate % rate) |
| 1d. | Inclusive of transit insurance | Yes / No |
| 2. | Delivery | Weeks / months |
| 3. | Guarantee clause acceptable | Yes / No |
| 4. | Terms of payment acceptable | Yes / No |
| 5. | Performance Bank Guarantee acceptable | Yes / No |
| 6. | Liquidated damages clause acceptable | Yes / No |
| 7. | Validity (180 days) | Yes / No |
| | (From the date of opening of bid) | |
| 8. | Inspection during stage of manufacture | Yes / No |
| 9. | Rebate for increased quantity | Yes / No (If Yes, indicate value) |
| 10. | Change in price for reduced quantity | Yes / No (If Yes, indicate value) |
| 11. | Covered under Small Scale and Ancillary | Yes / No |
| | Industrial Undertaking Act 1992 | (If Yes, indicate, SSI Reg'n No.) |
| | | |
| | | Seal of the Bidder: |
| | | Signature: |
| | | Name: |



(A Tata Power & Odisha Govt. joint venture) 2nd Floor, IDCO Tower, Janpath Bhubaneshwar, Odisha 751022

NIT No.: TPCODL/P&S/119/2020-21

ANNEXURE V

Checklist of all the documents to be submitted with the Bid

Bidder has to mandatorily fill in the checklist mentioned below:-

| S. No. | Documents attached | Yes / No / Not Applicable |
|--------|---|---------------------------------|
| 1 | EMD of required value | |
| 2 | Tender Fee as mentioned in this tender | |
| 3 | Signed copy of this tender as an unconditional acceptance | |
| 5 | Duly filled schedule of commercial specifications (Annexure IV) | |
| 6 | Sheet of commercial/technical deviation if any (Annexure III) | |
| 7 | Balance sheet for the last completed three financial years; mandatorily enclosing Profit & loss account statement | |
| 8 | Acknowledgement for Testing facilities if available (duly mentioned on bidder letter head) | • |
| 9 | List of Machine/tools with updated calibration certificates if applicable | |
| 10 | Details of order copy (duly mentioned on bidder letter head) | |
| 11 | Order copies as a proof of quantity executed | |
| 12 | Details of Type Tests if applicable (duly mentioned on bidder letter head) | |
| 13 | All the relevant Type test certificates as per relevant IS/IEC (CPRI/ERDA/other certified agency) if applicable | |
| 14 | Project/supply Completion certificates | |
| 15 | Performance certificates | |
| 16 | Client Testimonial/Performance Certificates | |
| 17 | Credit rating/solvency certificate | |
| 18 | Undertaking regarding non blacklisting (On company letter head) | |
| 19 | List of trained/untrained Manpower | |

| Signature: | |
|------------|--|
| Name | |

Seal of the Bidder:



(A Tata Power & Odisha Govt. joint venture)
2nd Floor, IDCO Tower, Janpath Bhubaneshwar, Odisha 751022

NIT No.: TPCODL/P&S/119/2020-21

ANNEXURE VI

ACCEPTANCE FORM FOR PARTICIPATION IN REVERSE AUCTION EVENT

(To be signed and stamped by the bidder)

In a bid to make our entire procurement process more fair and transparent, TPCODL intends to use the reverse auctions as an integral part of the entire tendering process. All the bidders who are found as technically qualified based on the tender requirements shall be eligible to participate in the reverse auction event.

The following terms and conditions are deemed as accepted by the bidder on participation in the bid event:

- 1. TPCODL shall provide the user id and password to the authorized representative of the bidder. (Authorization Letter in lieu of the same shall be submitted along with the signed and stamped Acceptance Form).
- 2. TPCODL will make every effort to make the bid process transparent. However, the award decision by TPCODL would be final and binding on the supplier.
- **3.** The bidder agrees to non-disclosure of trade information regarding the purchase, identity of TPCODL, bid process, bid technology, bid documentation and bid details.
- **4.** The bidder is advised to understand the auto bid process to safeguard themselves against any possibility of non-participation in the auction event.
- 5. In case of bidding through Internet medium, bidders are further advised to ensure availability of the entire infrastructure as required at their end to participate in the auction event. Inability to bid due to telephone line glitch, internet response issues, software or hardware hangs, power failure or any other reason shall not be the responsibility of TPCODL.
- 6. In case of intranet medium, TPCODL shall provide the infrastructure to bidders. Further, TPCODL has sole discretion to extend or restart the auction event in case of any glitches in infrastructure observed which has restricted the bidders to submit the bids to ensure fair & transparent competitive bidding. In case of an auction event is restarted, the best bid as already available in the system shall become the start price for the new auction.
- 7. In case the bidder fails to participate in the auction event due any reason whatsoever, it shall be presumed that the bidder has no further discounts to offer and the initial bid as submitted by the bidder as a part of the tender shall be considered as the bidder's final no regret offer. Any offline price bids received from a bidder in lieu of non-participation in the auction event shall be out-rightly rejected by TPCODL.
- 8. The bidder shall be prepared with competitive price quotes on the day of the bidding event.
- **9.** The prices as quoted by the bidder during the auction event shall be inclusive of all the applicable taxes, duties and levies and shall be FOR at TPCODL site.
- 10. The prices submitted by a bidder during the auction event shall be binding on the bidder.
- 11. No requests for time extension of auction event shall be considered by TPCODL.
- **12.** The original price bids of the bidders shall be reduced on pro-rata basis against each line item based on the final all-inclusive prices offered during conclusion of the auction event for arriving at Contract amount.

Signature & Seal of the Bidder



(A Tata Power & Odisha Govt. joint venture) 2nd Floor, IDCO Tower, Janpath Bhubaneshwar, Odisha 751022

NIT No.: TPCODL/P&S/119/2020-21

ANNEXURE VII SCOPE OF WORK

Attached with Tender Document



(A Tata Power & Odisha Govt. joint venture) 2nd Floor, IDCO Tower, Janpath Bhubaneshwar, Odisha 751022

NIT No.: TPCODL/P&S/119/2020-21

ANNEXURE VIII GENERAL CONDITIONS OF CONTRACT

Attached: General Conditions of Contract for Supply Orders





(A Tata Power & Odisha Govt. joint venture)
2nd Floor, IDCO Tower, Janpath Bhubaneshwar, Odisha 751022

NIT No.: TPCODL/P&S/119/2020-21

ANNEXURE IX SAFETY POLICY AND SAFETY TERMS AND CONDITIONS

Definitions

Order Manager: Order Manager is the Tata Power representative, who has the ownership of the given job under the signed contract.

Service Provider/Contractor/Vendor: An individual or an organization that provides services to Tata Power under a signed contract.

Site Safety Management Plan: It is the safety plan agreed between Contractor / Service provider and Tata Power. It will contain the entire job specific safety requirement and will be signed by the service provider.

High Risk Job: Any job which has significant health and safety risk associated to it. The list of high risk jobs has been identified at Tata Power level.

Emergency: A serious, unexpected, business discontinuity and often dangerous situation resulting into loss of revenue / property and requiring immediate action.



(A Tata Power & Odisha Govt. joint venture)
2nd Floor, IDCO Tower, Janpath Bhubaneshwar, Odisha 751022

NIT No.: TPCODL/P&S/119/2020-21

1. Safety Policy



HEALTH AND SAFETY POLICY

Tata Power is committed to provide safe and healthy working environment for the prevention of work related injuries and ill-health. Safety is one of our core values. We strive to be a leader in safety excellence in the global power and energy business. In pursuit of this, we are committed to the following:

- Maintain and continually improve our management systems to eliminate hazards and reduce health & safety risks to all our stakeholders.
- Incorporate appropriate health & safety criteria into business decisions for selection of plant and technology, performance appraisal of individuals and appointments in key positions.
- Comply and endeavour to exceed all applicable health & safety legal and other requirements
- Integrate health & safety procedures and best practices into every operational activity with assigned line-functional responsibilities at all levels.
- Involve our employees and business associates in maintaining a safe and healthy work environment through consultation and participation
- · Inculcate safety culture by visible leadership and empowerment.
- Ensure required competency to enable our employees and business associates for working safely.
- Promptly report incidents, investigate, share crucial learnings and prevent recurrences.
- Influence our business associates in enhancing their health and safety standards and align with Tata Power's health & safety codes and practices.
- Set safety & health metrics as indicators of excellence, monitor progress and continually improve health and safety performance.

We shall ensure the availability of appropriate resources at all times to fully implement and communicate this policy to all stakeholders by suitable means and periodically review its relevance in continuously changing business environment.

Date: 11th March, 2019

TATA POWER Lighting up Lives! (Praveer Sinha) CEO & Managing Director



(A Tata Power & Odisha Govt. joint venture)
2nd Floor, IDCO Tower, Janpath Bhubaneshwar, Odisha 751022

NIT No.: TPCODL/P&S/119/2020-21

2. Safety Organization & Responsibilities

2.1 Contractor Site Management and Supervision

Each Contractor will be responsible for fulfilling all statutory and safety requirements as per the laws of the land and not limited to Factory Act, Electricity Act, Electricity Rules and Regulations, Shop and Establishment Act etc.

Each Contractor shall provide at least one competent full time safety supervisor for workforce of less than 100 numbers. When workforce ranges from 100 to 1000, the contractor has to provide at least one qualified safety officer and safety supervisors (reporting to the safety officer) in the ratio 1:100. For every 1000 addition in workforce, the contractor has to add 1 safety officer. The Tata Power Project Safety Manager will review and approve the appointment of all safety supervisors. Contractor/Subcontractor safety supervisors/officers will work with Tata Power Safety Managers and align themselves with Tata Power safety requirements.

Each Contractors'/Subcontractors' Site Manager is responsible, and will be held accountable, for the safety of their sub-contractors and workforce and for ensuring that all equipment, materials, tools and procedures remain in safety compliance at job site, including:

- Holding officer/supervisors accountable for safety and actively promote safe work performance.
- Participate in and cooperate with all safety program requirements to be implemented in order to meet Tata Power safety objectives.
- Ensure timely reporting of safety incidents, near misses, unsafe acts and conditions.
- Identify the training needs of its employees and maintain all safety training documents.
- Provide safety performance report at an agreed frequency.
- Stopping of unsafe work (acts and/or conditions) immediately, until corrective action be taken.
 - 2.2 Contractor Supervisors and General Staff

Contractors' site supervisors and general staff members in charge of job site functions such as field engineering, warehousing, purchasing, cost and scheduling, etc. are responsible for the safe performance of the work of those they supervise. They must set an example for their fellow employees by being familiar with applicable sections of the Site Safety program and ensuring that all site activities are performed with SAFETY as the primary objective.

Each site supervisor is responsible and will be held accountable for identifying, analyzing and eliminating or controlling all hazards through implementation of an aggressive, pro-active Health, Safety and Environmental Program from project inception through project completion. Each supervisor will proactively participate in the SHE program by observing, correcting unsafe acts, and recording these observations.

2.3 Contractor Workforce



(A Tata Power & Odisha Govt. joint venture)
2nd Floor, IDCO Tower, Janpath Bhubaneshwar, Odisha 751022

NIT No.: TPCODL/P&S/119/2020-21

Contractor workforce must make safety a part of their job by following safety rules and regulations and by using all safeguards and safety equipment. They must take an active part in the Site Safety program to ensure their own safety and injury-free employment as well as being alert to unsafe practices of their fellow employees.

Every member of the workforce is expected to report for work without influence of any Drug/Alcohol. All employees are expected to report any hazardous conditions practices and behaviors in their work areas and correct where ever possible. Workforce is responsible for active participation in safety and health programs, suggestion systems, trainings and in immediate reporting of all injuries, any unsafe practices, conditions or incidents to their supervisors.

2.4 Vendor/Contractor

Vendors/Contractor shall at all times comply with, and ensure that their workforce comply with all site safety rules and regulations. Specifically, with applicable provisions of the Tata Power Site Safety Management Plan, and all statutory safety rules and regulations.

3. Site Safety Rules and Procedures

The work in the safest possible manner can only happen when it has been carefully planned and all applicable procedures are followed. The Tata Power Safety Procedures are derived from Tata Power best practices and the applicable Government acts regulations. In each case, the most stringent regulation is used.

Following is the list of Tata Power's critical Safety Rules and Procedures. Contractor shall refer to approved Rules and Procedures for detailed requirements and ensure conformance.

3.1 Lock Out and Tag Out Procedure

This procedure is intended to be used for the protection of Personnel while servicing or performing maintenance on equipment / pipeline / vessel / process systems. This is a general procedure that shall be used as the minimum requirements for isolation of equipment, pipelines, machines, system from all possible sources of hazardous energy and / or material such as Steam, Hot Water, Compressed Air, any other process fluid / chemical energy/Mechanical energy or Electrical energy. For complete procedure kindly refer Procedure Document No. TPSMS/CSP/LOTO/001 REV 01 available on official website of Tata Power (www.tatapower.com)

3.2 Excavation Safety (Shoring and Sloping) Procedure

This procedure is developed to cover the safe practices required for shoring and sloping in excavation and trenching jobs. This procedure is developed to establish mandatory requirements for practices to protect personnel, property and equipment from hazards associated with above activities. For complete procedure kindly refer Procedure Document No TPSMS/CSP/EXS/002 REV 01 available on official website of Tata Power (www.tatapower.com)

3.3 Confined Space Entry Procedure



(A Tata Power & Odisha Govt. joint venture)
2nd Floor, IDCO Tower, Janpath Bhubaneshwar, Odisha 751022

NIT No.: TPCODL/P&S/119/2020-21

This procedure outlines the steps required to perform the confined space entry and to protect personnel from the hazards of entering and conducting operations in confined spaces. For complete procedure kindly refer Procedure Document No –TPSMS/CSP/CSE/003 REV 01 available on official website of Tata Power (www.tatapower.com)

3.4 Working at Height Procedure

This procedure describes the rules and procedures to protect employees from the hazards of working at heights.

This procedure is developed to cover the safe practices required for Working at Heights. This procedure is developed to establish mandatory requirements for practices to protect personnel from hazards associated in this area. For complete procedure kindly refer Procedure Document No – TPSMS/CSP/WAH/004 REV 01 available on official website of Tata Power (www.tatapower.com)

3.5 Heavy Equipment Movement Safety Procedure

Heavy equipment lifting and movement is an activity involving loading, unloading, storage and movement from one place to another including lifting and erection or repairing of equipment with cranes or hoists. Material, machinery and equipment handling operations are being carried out by large capacity cranes and hoists, which make the job safer and faster. This procedure addresses the hazards and precautions associated with such equipment and their use. For complete procedure kindly refer Procedure Document No –TPSMS/CSP/HEMS/005 REV 01 available on official website of Tata Power (www.tatapower.com)

3.6 Mobile Crane Safety Procedure

Mobile cranes are responsible for many incidents, injuries. Falling loads from mobile cranes pose a severe hazard to operators and nearby workers and property. Many types of cranes, hoists, and rigging devices are used for lifting and moving materials. To maintain safe, appropriate standards has to be adhered to and only qualified and licensed individuals shall operate these devices. For complete procedure kindly refer Procedure Document No –TPSMS/CSP/MCS/006 REV 01.

3.7 Scaffold Safety Procedure

This procedure is developed to provide information on the safe erection, use, dismantling and maintenance of access scaffolding in the workplace. It is developed to establish mandatory requirements for practices to protect personnel from hazards associated with erection, use and dismantling of scaffolds. For complete procedure kindly refer Procedure Document No – TPSMS/CSP/SCAF/007 REV 01 available on official website of Tata Power (www.tatapower.com)

3.8 Electrical Safety Procedure

The objective of these standards is to specify minimum mandatory requirements and advisory guidance for identifying and controlling hazards to ensure 'Zero Harm' with regard to operation maintenance and



(A Tata Power & Odisha Govt. joint venture)
2nd Floor, IDCO Tower, Janpath Bhubaneshwar, Odisha 751022

NIT No.: TPCODL/P&S/119/2020-21

testing of electrical equipment. For complete procedure kindly refer Procedure Document No-TPSMS/CSP/ELEC/010 REV 01 available on official website of Tata Power (www.tatapower.com)

3.9 Job Safety Analysis (JSA) Procedure

This objective of this procedure is to have a task based risk assessment process in place that identifies, evaluates and controls the risks associated with work activities, and as a result, prevents those involved in the task or those potentially affected by the task, from being harmed. For complete procedure kindly refer Procedure Document No- TPSMS/CSP/JSA/009 REV 01 available on official website of Tata Power (www.tatapower.com)

3.10 Fire Safety Management Procedure

Objective of This standard is to specify the minimum mandatory requirements and advisory guidelines to ensure prevention of fire related incidents and managing / controlling their impacts if they do occur. For complete procedure kindly refer Procedure Document No- TPSMS/CSP/FSM/011 REV 01

3.11 Permit To Work Procedure

Given the inherent hazards of the power generation and distribution industry, a significant number of TATA POWER operations and installations are critical. Work Permit (WP) System is an essential element in controlling the workplace risks in an effective manner. For complete procedure kindly refer Procedure Document No –TPSMS/CSP/PTW/008 REV 01 available on official website of Tata Power (www.tatapower.com)

3.12 Lift (Elevator) Safety Procedure

To provide safe operating procedure for taking control of lift car before entering and existing the pit of OTIS make elevators. For complete procedure kindly refer Procedure Document No – TPSMS/GSP/LIFT/001 REV 01 available on official website of Tata Power (www.tatapower.com)

3.13 Working on conveyor belt Procedure

This procedure is developed to cover the safe practices required for Working on live equipment and to protect personnel from hazards associated with it. For complete procedure kindly refer Procedure Document No – TPSMS/GSP/CONV/002 REV 01 available on official website of Tata Power (www.tatapower.com)

3.14 Handling Hazardous Materials Procedure

This Procedure is developed to provide procedure for recycling and / or safe disposal of used / waste batteries in compliance with all legislation. For complete procedure kindly refer Procedure Document No-TPSMS/GSP/HAZM/003 REV 01 available on official website of Tata Power (www.tatapower.com)

3.15 Material Handling and Storage Procedure



(A Tata Power & Odisha Govt. joint venture)
2nd Floor, IDCO Tower, Janpath Bhubaneshwar, Odisha 751022

NIT No.: TPCODL/P&S/119/2020-21

The purpose of this document is to provide procedures to assist the safe handling of materials (manual handling and mechanical handling). For complete procedure kindly refer Procedure Document No – TPSMS/GSP/MATL/004 REV 01 available on official website of Tata Power (www.tatapower.com)

3.16 Contractor Safety Management Procedure

The purpose of this document is to engage with contractors in a way to create safe work environment for everyone working for Tata Power. For complete procedure kindly refer Procedure Document No – TPSMS/GSP/CSM/015 REV 01 available on official website of Tata Power (www.tatapower.com)

The above procedures will be updated periodically and the updated version of the procedures as well as any additional critical procedure will be available on official website of Tata Power (www.tatapower.com) for your reference.

4. Training and Capability Building

Safety Training and capability building of workforce is a major component of safety management program. All training required must be provided and documented as specified by Tata Power and Indian Regulations. Tata Power Safety Manager will audit contractors training and related documentation to assure its adequacy.

4.1 Tata Power Site Safety Orientation

All Tata Power contractor and subcontractor workforce is required to attend Tata Power Site Safety Orientation Training to receive a Safety Training Card, which is required to obtain a Gate Pass to the site, prior to entry.

This Safety Orientation Course will be for duration of minimum half day. The information provided during the orientation will include, but is not limited to following:

- Job rules, personal safety and conduct
- Hazards reporting
- Reporting of injuries
- Emergency procedures
- Safety Activities and Program including disciplinary measure and incentives.
- Critical safety procedure relevant to the job
- 4.2 Capability Building

Appropriate training such as L1, L2 & L3 is given to ensure that a jobholder, either supervisor or worker, is competent to do his/her job safely. The skill training is provided through TPSDI and other agencies authorized by Tata Power on the list of 15 procedures mentioned under safety procedure.

Contractor shall ensure that concerned workmen are provided with adequate training before he/she is allowed to execute the work.



(A Tata Power & Odisha Govt. joint venture)
2nd Floor, IDCO Tower, Janpath Bhubaneshwar, Odisha 751022

NIT No.: TPCODL/P&S/119/2020-21

An evaluation test will be conducted after the completion of the training. Those workmen employee who meet the minimum required competency will be provided with Gold Card which is valid for 3 years, post which the workmen has to reappear for the assessment. If the workman is not able to qualify the assessment, he/she will be given 3 additional attempts to clear in 3 month timeframe failing which he/she will not be allowed to work on high risk jobs.

5. Pre-Employment and Periodic Medical check up

Contractor shall arrange to conduct a pre-employment and periodic medical check-up for its entire workforce by Tata Power medical officer or Tata Power authorized medical officer. The contractor shall be able to produce the certificate prior to the employment. The contractor shall also organize to conduct periodical medical checkup (six monthly) for the following category of employees:

- Drivers (Check for Vision & Hearing)
- Equipment Operators (Check for Vision & Hearing)
- Workforce working at Height (Check for Vision, Hearing, Vertigo & Height Phobia)
- Workforce Handling the hazardous substances (Coal, ash and chemicals)
- Workforce in high decibel area (> 90 Decibel, Check for Hearing)
- Workforce, working in specific areas requiring specific medical attention should conduct the medical test as laid down in the respective Site Safety Management Plan.

6. Safety Performance Evaluation and Penalties

A certain percentage of the bill value will be retained against every running bill as safety performance retention. The amount will be released with the last invoice based on "Safety Performance score" attached in CSM-F-3 of CSM procedure. The amount is based on following table

| Contract Value | Retention |
|----------------|------------|
| | Amount (%) |
| Upto 10 Lakhs | 2.5 |
| 10 – 50 lakhs | 2 |
| 0.5 to 10 Cr | 1.5 |
| >10 Cr | 1 |

- Safety performance Score will be monitored by the Order Manager every month.
- For the contract value of more than Rs 1 Cr or contract duration more than 12 months, the
 retention amount shall be released half yearly based on safety performance. For all remaining
 contracts, the retention amount will be released with the final bill.
- In case of job stoppage due to safety violations/ unsafe observations at the site, no time extension shall be given to the contractor, if such delays are attributable to contractor.



(A Tata Power & Odisha Govt. joint venture)
2nd Floor, IDCO Tower, Janpath Bhubaneshwar, Odisha 751022

NIT No.: TPCODL/P&S/119/2020-21

- In case of fatality, limb loss or loss of property, vendor has to pay for liability, legal, statutory and additional mutually agreed settlement charges imposed by the appointed committee. This charge is over and above the retention amount.
- The committee will finalize an amount between 5 -50 lakes based on factors such as advise by statutory authorities, contract value and impact of accident etc.
- Safety performance bonus 1% (limiting to 50 lakhs) of the invoice value will be considered at the end of the job if the contractual safety performance score is 100%.
- During the progress of the work, concerned Supervisor/Engineer will visit and inspect the work site regularly and evaluate the safety performance of the contractor based on matrix attached herewith.
- Order Manager, divisional chief and SBU head have the authority to terminate the contract in case of three consecutive serious violations.

7. Safety Performance Evaluation - CSM-F-3

| S. No. | Lead Indicators | Unit Of measurement | Target | Weightage |
|--------|--|--------------------------------|--------|-----------|
| 1 | % of Employee certified in TPSDI/Authorized agency | % | 50 | 10 |
| 2 | CFSA score (Annexure 6.1) | Average Severity of Violations | 1.49 | 20 |
| 3 | Monthly inspection completed for Critical Equipments, lifting Tools & Tackles and hand tools used at site | % | 80 | 5 |
| 4 | Condition of tools, tackles and equipments | % | 100 | 15 |
| | Lag Indicators | | | |
| 1 | Number of Fatalities | No. | 0 | 30 |
| 2 | Number of Lost work day case (LWDC) | No. | 0 | 10 |
| 3 | Man-days Lost | No. | 0 | 10 |

In addition to above evaluation criteria, for specific violations penalty shall be imposed on the contractors under following circumstances:



(A Tata Power & Odisha Govt. joint venture) 2nd Floor, IDCO Tower, Janpath Bhubaneshwar, Odisha 751022

| Sr No | Description of violation | Severity | Penalty / |
|-------|---|----------|-----------|
| 1. | Working without Permit | 5 | 5000/- |
| 2. | Untrained (TPSDI) worker on high-risk jobs. | 5 | 5000/- |
| 3. | Unhygienic/Bad condition of PPE | 2 | 250/- |
| 4. | Not following Tata Power Procedure & Standard | 4 | 2000/- |
| 5 | Unsafe Act/Condition of Severity 4 | 4 | 2000/- |
| 6. | Unsafe Act/Condition of Severity 5 | 5 | 5000/- |
| 7. | No Earthling of Electrical equipment | 5 | 5000/- |
| 8. | Damaged welding cable | 5 | 5000/ |
| 9. | Violation of Positive Isolation Procedure (LOTO Not followed) | 5 | 5000/ |
| 10. | ELCB of more than 30 mA/ELCB not working | 5 | 5000/ |
| 11. | On/Off switch of welding m/c not working | 5 | 5000/ |
| 12. | Electric cable tied with metal wire | 5 | 5000/ |
| 13. | Leakage found DA hose / cylinder | 5 | 5000/ |
| 14. | Use of LPG | 5 | 5000/ |
| 15 | Use of Three-wheeler at the work site. | 5 | 5000/ |
| 16. | Starting the job without Tool Box Talk | 5 | 5000/ |
| 17. | Spatter falling on DA hose / Gas-line/ pathways / Equipment | 5 | 5000/ |
| 18. | No safety latch in crane hook | 5 | 5000/ |
| 19. | Load raised or swung over people or occupied areas of buildings | 5 | 5000/ |
| 20. | Persons standing in swing area of construction equipments. | 5 | 5000/ |
| 21. | Using damaged slings. | 5 | 5000/ |
| 22. | Unstable scaffolding/non standard Scaffolding in use | 5 | 5000/ |
| 23. | Handrails and mid-rails are missing | 5 | 5000/ |
| 24 | Safety Harness not anchored with lifeline/fixed structure | 5 | 5000/ |
| 25. | Fall arrestor not provided/ Not being used. | 5 | 5000/ |
| 26. | Double life line not used for working at height | 5 | 5000/ |
| 27. | No rubber mat in DB room | 4 | 2000/- |
| 28. | Water found accumulated in DB room/near welding machine. | 4 | 2000/ |
| 29. | Inserting electric cables into socket, without using plug. | 4 | 2000/ |
| 30. | Use of damaged electrical cable/two core cables. | 4 | 2000/ |
| 31. | Inflammable material found in D.B Room./ welding areas. | 4 | 2000/ |
| 32. | Loose material falling into excavated pit | 4 | 2000/ |
| 33. | Water logging into excavated pit | 4 | 2000/ |
| 34. | No / inadequate Barricade | 4 | 2000/ |



(A Tata Power & Odisha Govt. joint venture) 2nd Floor, IDCO Tower, Janpath Bhubaneshwar, Odisha 751022

| Sr No | Description of violation | Severity | Penalty / |
|-------|--|----------|-----------|
| 35. | Undercut / cave-in found on sides of excavated pits | 4 | 2000/ |
| 36. | Grinding wheel/ Coupling/ Piling winch/other rotating parts without guard | 4 | 2000/ |
| 37. | The HMV/Mobile Crane operator does not having a valid HMV driving license. | 4 | 2000/ |
| 38. | The loading area is not leveled properly. | 4 | 2000/ |
| 39. | Ladder not anchored at top | 4 | 2000/ |
| 40. | Opening found in working platform of scaffolding/floor | 4 | 2000/ |
| 41. | Inadequate illumination at the working area | 4 | 2000/ |
| 42. | Loose material lying on Gantry ,platform | 4 | 2000/ |
| 43. | Cleaning body with Compressed Air. | 3 | 500/- |
| 44. | Gas Cylinders using without cap. | 3 | 500/ |
| 45. | Gas Cylinders stored without securing | 3 | 500/ |
| 46. | Bringing inside any other chemicals, apart from approved by Safety dept. | 3 | 500/ |
| 47. | Using drum for sitting or accessing height. | 3 | 500/ |
| 48. | Misusing emergency facilities like fire hydrant line/ hose box/ spray system/ eye wash etc. | 3 | 500/ |
| 49. | No provision of Safety net where falling materials or tools may occurs | 3 | 500/ |
| 50. | Taking electrical supply from non designated outlet (other than socket). | 3 | 500/ |
| 51. | Restricted gangways due to unwanted materials. | 3 | 500/ |
| 52. | Not reporting incident. | 3 | 500/ |
| 53. | Entering into restricted area like switch yard/ hazardous storage etc. | 3 | 500/ |
| 54. | Work without supervision | 3 | 500/ |
| 55. | Parking of vehicle without applying wheel choke at right front-front and left rear-rear wheels other than passengers cars. | 3 | 500/ |
| 56. | Vehicle without helper or co-driver. | 3 | 500/ |
| 57. | Not wearing florescent safety lacket at site. | 3 | 500/ |
| 58. | People travelling in load body of vehicle. | 3 | 500/ |
| 59. | Parking of vehicles at non designated area. | 3 | 500/ |
| 60. | Shifting heavy materials without guide ropes. | 3 | 500/ |
| 51. | Using other than 24V lamp inside the confined space/Use of other than 24V lamps. | 3 | 500/ |
| 62. | Angular/ starch loading/ lifting with Crane or hoist. | 3 | 500/ |
| 63. | By passing the limit switch/ Safety Interlock. | 3 | 500/ |
| 64. | Housekeeping activities on road without proper barricade. | 3 | 500/ |



(A Tata Power & Odisha Govt. joint venture) 2nd Floor, IDCO Tower, Janpath Bhubaneshwar, Odisha 751022

| Sr No | Description of violation | Severity | Penalty / |
|-------|--|----------|-----------|
| 65. | Trying to board or alit from running vehicle. | 3 | 500/ |
| 66. | Cylinder Valves of Gas cylinders not closed when not in use. | 3 | 500/ |
| 67. | Flash-back arrester not used. | 3 | 500/ |
| 68. | Trolley wheel found damaged. | 3 | 500/ |
| 69. | Guy ropes of required length on both sides of object are not used during movement with load. | 3 | 500/ |
| 70. | Scotch block/wedge not provide when the vehicle is parked. | 3 | 500/ |
| 71. | Suitable Trolley not provided to hold the cylinders. | 3 | 500/ |
| 72. | Locked First Aid box | 3 | 500/ |
| 73. | Caution boards, danger signs (luminescent /red) along with emergency contact number are not found displayed. | 3 | 500/ |
| 74. | Person found jumping barricading tape | 3 | 500/ |
| 75. | Stacking of pipes, pile casing , drums without chock blocks/wedges | 3 | 500/ |
| 76. | The terrain on which Heavy Equipment/Machinery moves is not reasonably hard. | 3 | 500/ |
| 77. | Without Safety Helmet at working sites | 4 | 250/- |
| 78. | Without Crash Helmet (on bikes) | 4 | 500/- |
| 79. | Without Full body double lanyard Safety Harness (for work at height) | 5 | 5000/- |
| 80. | Without Hand gloves - Material Handling, Welding, Cutting, | 4 | 100/- |
| 81. | Without Safety goggles/ face shield - Welding/Cutting / Grinding | 5 | 5000/- |
| 82. | Handling Chemical without PVC Apron | 5 | 5000/- |
| 83. | Smoking in prohibited area (Closed Go-downs, Storage of flammable material, Storage of Gas cylinders) | 5 | 1000/- |
| 84. | Sleeping at Work Place | 3 | 100/- |
| 85. | Driving beyond speed limit | 3 | 1000/- |
| 86. | Seat Belt While Driving (for front seat passengers and driver) | 3 | 500/- |
| 87. | Driving without license | 4 | 1000/- |
| 88. | Heavy Commercial vehicles without reverse horn | 3 | 500/- |
| 89. | Non functional Head light/tail light and side indicators | 3 | 100/- |
| 90. | Using Mobile Phone During Driving | 5 | 5000/- |
| 91. | Poor visibility of registration number/ without registration number | 3 | 100/- |
| 92. | Broken/ without Side view mirror | 3 | 100/- |
| 93. | Over speeding above specified limit | 3 | 500/- |
| 94. | Broken/ Without Pressure gauge on Oxygen/ LPG / Acetylene cylinder. | 3 | 500/- |



TP CENTRAL ODISHA DISTRIBUTION LIMITED (A Tata Power & Odisha Govt. joint venture) 2nd Floor, IDCO Tower, Janpath Bhubaneshwar, Odisha 751022

| Sr No | Description of violation | Severity | Penalty / |
|-------|--|----------|--------------|
| 95. | Without Flash back arrestor on Industrial Acetylene & Oxygen cylinders. | 5 | 5000/- |
| 96. | Spillage of hazardous material/chemicals during transportation | 4 | 2000/- |
| 97. | Electrical equipment without Earthing/ ELCB/ Double Insulation Cable. | 5 | 5000/- |
| 98. | Lifting Tools & Tackles used without/ expired Test Certificates. | 5 | 5000/- |
| 99. | Housekeeping repeatedly not maintained | | |
| 100. | First Time | 3 | Warning |
| 101. | Second Time | 4 | 1000/- |
| 102. | Third Time | 5 | 5000/- |
| 103. | Serious Violation Of House Keeping (after 1st or 2nd warning to be decided | | Rs.10000/- |
| | by Project Manager depending on the severity) | | and above |
| 104. | Repeat Violation of same nature | 5 | 5X Violation |



(A Tata Power & Odisha Govt. joint venture)
2nd Floor, IDCO Tower, Janpath Bhubaneshwar, Odisha 751022

NIT No.: TPCODL/P&S/119/2020-21

ANNEXURE X TATA CODE OF CONDUCT

The Owner abides by the Tata Code of Conduct in all its dealing with stake holders and the same shall be binding on the Owner and the Contractor for dealings under this Order/ Contract. A copy of the Tata Code of Conduct is available a tour website:

https://www.tatapower.com/pdf/aboutus/Tata-Code-of-Conduct.pdf

The Contractor is requested to bring any concerns regarding this to the notice of our Chief Procurement & Stores e-mail ID: pkjain@tatapower.com.



(A Tata Power & Odisha Govt. joint venture)
2nd Floor, IDCO Tower, Janpath Bhubaneshwar, Odisha 751022

NIT No.: TPCODL/P&S/119/2020-21

ANNEXURE XI ENVIRONMENT & SUSTAINABILITY POLICY



CORPORATE ENVIRONMENT POLICY

Tata Power is committed to a clean, safe and healthy environment, and we shall operate our facilities in an environmentally sensitive and responsible manner. Our commitment to environmental protection and stewardship will be achieved by:

- Complying with the requirements and spirit of applicable environmental laws and striving to exceed required levels of compliance wherever feasible
- Ensuring that our employees are trained to acquire the necessary skills to meet environmental standards
- Conserving natural resources by improving efficiency and reducing wastage
- · Making business decisions that aim towards sustainable development
- Engaging with stakeholders to create awareness on sustainability

(Praveer Sinha)
CEO & Managing Director

Date: 15th June, 2018

TATA POWER
Lighting up Lives!



TP CENTRAL ODISHA DISTRIBUTION LIMITED

(A Tata Power & Odisha Govt. joint venture)
2nd Floor, IDCO Tower, Janpath Bhubaneshwar, Odisha 751022

NIT No.: TPCODL/P&S/119/2020-21



CORPORATE SUSTAINABILITY POLICY

At Tata Power, our Sustainability Policy integrates economic progress, social responsibility and environmental concerns with the objective of improving quality of life. We believe in integrating our business values and operations to meet the expectations of our customers, employees, partners, investors, communities and public at large

- We will uphold the values of honesty, partnership and fairness in our relationship with stakeholders
- We shall provide and maintain a clean, healthy and safe working environment for employees, customers, partners and the community
- We will strive to consistently enhance our value proposition to the customers and adhere to our promised standards of service delivery
- We will respect the universal declaration of human rights, International Labour Organization's fundamental conventions on core labour standards and operate as an equal opportunities employer
- We shall encourage and support our partners to adopt responsible business policies, Business Ethics and our Code of Conduct Standards
- We will continue to serve our communities:
 - By implementing sustainable Community Development Programmes including through public/private partnerships in and around our area of operations
 - By constantly protecting ecology, maintaining and renewing bio-diversity and wherever necessary conserving and protecting wild life, particularly endangered species
 - By encouraging our employees to serve communities by volunteering and by sharing their skills and expertise
 - By striving to deploy sustainable technologies and processes in all our operations and use scarce natural resources efficiently in our facilities
 - We will also help communities that are affected by natural calamities or untoward incidence, or that are physically challenged in line with the Tata Group's efforts

The management will commit all the necessary resources required to meet the goals of Corporate Sustainability.

(Praveer Sinha)
CEO & Managing Director

Date: 15th June, 2018

TATA POWER
Lighting up Lives!

TECHNICAL SPECIFICATIONS

| | TP CENT | TP CENTRAL ODISHA DISTRIBUTION LIMITED, ODISHA TECHNICAL SPECIFICATION | | | |
|----------------|------------------------|--|--------------|--|--|
| | | | | | |
| Document Title | Specification for 11KV | Specification for 11KV 400 AMP AB SWITCH | | | |
| Document No. | | Eff. Date: 01/0 | | | |
| Revision No. | 00 | | Page 1 of 12 | | |
| Prepared By | Reviewed By | Approved By | Issued By | | |

CONTENTS

- 1. SCOPE
- 2. APPLICABLE STANDARDS
- 3. CLIMATIC CONDITIONS OF THE INSTALLATION
- 4. GENERAL CONSTRUCTIONS
- 5. GENERAL TECHNICAL REQUIREMENTS
- 6. MARKING
- 7. TESTS
- 8. TYPE TEST CERTIFICATES
- 9. PRE-DESPATCH INSPECTION
- 10. INSPECTION AFTER RECEIPT AT STORES
- 11. GUARANTEE
- 12. PACKING
- 13. TENDER SAMPLE
- 14. QUALITY CONTROL
- 15. MINIMUM TESTING FACILITIES
- 16. MANUFACTURING ACTIVITIES
- 17. SPARES, ACCESSORIES AND TOOLS
- 18. DRAWINGS
- 19. SCHEDULE OF DEVIATIONS

| | TP CENTRAL ODISHA DISTRIBUTION LIMITED, ODISHA TECHNICAL SPECIFICATION | | | |
|----------------|--|--|--------------|--|
| | | | | |
| Document Title | Specification for 11KV | Specification for 11KV 400 AMP AB SWITCH | | |
| Document No. | | Eff. Date: | | |
| Revision No. | 00 | | Page 2 of 12 | |
| Prepared By | Reviewed By | Approved By | Issued By | |

1.0 SCOPE

This specification covers technical requirements of design, manufacturing, inspection, testing, supply, transportation and unloading of AB Switch at TPCODL Stores/site, AB Switch to be used for 11KV Line isolation & Fault interruption rectification purpose.

2.0 APPLICABLE STANDARDS

The 11KV AB Switch shall conform to IS- 9920-Latest Amnd / IS-2544 / 1973 (the latest issue thereof) – specification for The triple pole air break switch is designed for outdoor application. The switch is intended for switching of the Transformer, Overhead lines and Cables from distribution system.

3.0 CLIMATIC CONDITIONS OF THE INSTALLATION:

Max. Ambient Temperature : 50 deg.C Max. Daily average ambient temp. : 40 deg.C b) Min Ambient Temp : 0 deg C d) Maximum Humidity : 95% Minimum Humidity : 10% Average No. of thunderstorm days per annum : 50 f) Maximum Annual Rainfall : 750 mm Average No. of rainy days per annum : 60 Rainv months i) : June to Oct Altitude above MSL not exceeding : 300 meters k) Wind Pressure : 126 kg/sg m

The atmosphere is generally laden with mild acid and dust in suspension during the dry months and is subjected to fog in cold months. The design of equipment and accessories shall be suitable to withstand seismic forces corresponding to an acceleration of 0.3 g.

4.0 GENERAL TECHNIQUE & REQUIRMENTS:

The 11 KV A.B. Switch Set shall be gang operated single (with double tandem pipe) air break outdoor type horizontal mounting having 2 nos. 12 KV post insulator per phase.

The operating mechanism shall be suitable for manual operation from the ground level and shall be so designed that all the three phases shall open or close simultaneously. The Switches shall be robust in construction, easy in operation and shall be protected against over travel or straining that might adversely affect any of its parts. The required base M.S. Channel, phase coupling rod, operating rod with intermediate guide braided with flexible electrolytic copper, tail piece of required current carrying capacity and operating mechanism with _ON' & _OFF' positions shall be provided. The operating rod shall be medium gauge of 32mm diameter nominal bore G.I. pipe single piece 6 meters. The phase coupling rod for gang operation shall medium gauge 25mm dia nominal bore G.I. Pipe. Rotating post insulators shall be provided with suitable bearing mounted on a base channel with 6 mm thick thrust collar and 6mm split pin made out of stainless steel. The operating down rod shall be coupled to the spindle (minimum dia - 32mm) for gang operation through another suitable bearing by two numbers 10mm dia through stainless steel bolts with double nuts. The post insulators should be fixed with the base channel using Galvanized Nuts and Bolts.

All the bearings shall be provided with grease nipple. All ferrous parts shall be galvanized and polished. The pipes shall be galvanized in accordance with IS-4736/1968.

| Initiator | Approver | |
|-----------|----------|--|
|-----------|----------|--|

| | TP CENTRAL ODISHA DISTRIBUTION LIMITED, ODISHA TECHNICAL SPECIFICATION | | |
|----------------|--|-------------|--------------|
| | | | |
| Document Title | Specification for 11KV 400 AMP AB SWITCH | | |
| Document No. | Eff. Date: | | |
| Revision No. | 00 | | Page 3 of 12 |
| Prepared By | Reviewed By | Approved By | Issued By |

5.0 GENERAL CONSTRUCTION:

The A.B. Switch have triple pole construction and shall be suitable for Vertical / Horizontal mounting. Each pole consist of galvanized steel base, insulators of reputed make, copper alloy male and female contacts, arcing horns of adequate section to break magnetizing current of transformer. M.S. square coupling rod of adequate length for rocking operation, required length of G.I. pipe for operation from ground level and operating handle is specially design for smooth operation. Adjustable pins are provided to limit over travel of moving post. Ferrous parts are galvanized and non-ferrous parts are heavily tinned. Jumper is of EC grade braided copper of appropriate size to complete the current path from moving post to fix post.

The handle, fabricated from channel and angular lever, fabricated from angle, are designed for smooth, sturdy and trouble free operation. On and off operation should be quick for fast extinguishing the arc. The handle is provided with locking arrangement.

6.0 MARKING

The unit shall be appropriately marked as "PROPERTY OF TPCODL, ODISHA" and with the name of the vendor at suitable location, ITEM DESCRIPTION, MATERIAL CODE, YR OF MANUFACTURE, PO NO. DATE.

- **7.0 TESTS**: The Lugs dimension shall comply with the following routine, type and acceptance tests as per IS: (the latest issue thereof).
 - 7.1 Routine Test: 1. Power frequency voltage dry test
 - 2. Measurement of resistance of main circuit
 - 3. Tests to prove satisfactory operation.
 - 4. Dimension check
 - 5. Galvanization test.
 - 7.2 Type Test : The following type tests are to be carried out on sample in the order mentioned bellow as per IS.
 - i. Impulse voltage dry test
 - ii. Power frequency voltage dry test
 - iii. Power frequency voltage wet test
 - iv. Temperature of resistance.
 - v. Measurement of resistance.
 - vi. Test to prove the capability of carrying the rated peak short circuit current and the rated short time current.
 - vii. Mainly active load breaking capacity test.
 - viii. Transformer off-load breaking test.
 - ix. Line charging breaking capacity test.
 - x. Operation tests.
 - xi. Mechanical endurance test.
 - xii. Mechanical strength test for the post insulator as per IS-2544/1973.
 - xiii. Test for galvanization of metal (ferrous) parts as perm IS-2633/1973.

8.0 TYPE TEST CERTIFICATE

The bidder shall furnish the type test certificates of the Specification for 11KV 400Amp AB Switch for the tests as mentioned above as per the corresponding standards. All the tests shall be conducted at NABL accredited labs as per the relevant standards. Type tests should have been conducted during the period not exceeding 5 years from the date of opening the bid. In the event of any discrepancy in the test reports i.e. any test report not acceptable or any/all type tests (including additional type tests, if any) not carried out, same shall be carried out without any cost implication to the Purchaser.

| | Initiator | | Approver | | l |
|--|-----------|--|----------|--|---|
|--|-----------|--|----------|--|---|

| | TP CENTE | TP CENTRAL ODISHA DISTRIBUTION LIMITED, ODISHA | | |
|----------------|--------------------------|--|--------------|--|
| | TECHNICAL SPECIFICATION | | | |
| Document Title | Specification for 11KV 4 | Specification for 11KV 400 AMP AB SWITCH | | |
| Document No. | | Eff. Date: | | |
| Revision No. | 00 | | Page 4 of 12 | |
| Prepared By | Reviewed By | Approved By | Issued By | |

9.0 PRE DISPATCH INSPECTION

Equipment shall be subjected to inspection by a duly authorized representative of the Purchaser. Inspection may be made at any stage of manufacture at the discretion of the purchaser and the equipment, if found unsatisfactory as to workmanship or material, the same is liable to rejection. Bidder shall grant free access to the places of manufacture to purchaser's representatives at all times when the work is in progress. Inspection by the purchaser or its authorized representatives shall not relieve the bidder of his obligation of furnishing equipment in accordance with the specifications. Material shall be dispatched after specific MDCC (Material Dispatch Clearance Certificate) is issued by Purchaser.

Following documents shall be sent along with material.

- a) Test reports
- b) MDCC issued by Purchaser
- c) Invoice in duplicate
- d) Packing list
- e) Drawings & catalogue
- f) Guarantee / Warrantee card
- g) Delivery Challan
- h) Other Documents (as applicable)

10.0 INSPECTION AFTER RECEIPT AT STORES

The material received at Purchaser store will be inspected for acceptance and shall be liable for rejection, if found different from the reports of the pre-dispatch inspection and one copy of the report shall be sent to Engineering and contracts department.

11.0 GUARANTEE

Bidder shall stand guarantee towards design, materials, workmanship & quality of process / manufacturing of items under this contract for due and intended performance of the same, as an integrated product delivered under this contract. In the event any defect is found by the Company up to a period of at least 12 months from the date of commissioning or 24 months from the date of last supplies made under the contract whichever is later. In the event any defect is found by the Company up to a period of 12 months from the date of commissioning or 24 months from the date of last supplies made under the contract, whichever is earlier, supplier shall be liable to undertake to replace/rectify such defects at his own costs.

12.0 PACKING

Bidder shall ensure that all the equipment covered under this specification shall be prepared for rail/road transport in a manner so as to protect the equipment from damage in transit.

13.0 TENDER SAMPLE

Not Applicable.

14.0 QUALITY CONTROL

The bidder shall submit with the offer Quality assurance plan indicating the various stages of inspection, the tests and checks which will be carried out on the material of construction, components during manufacture and bought out items and fully assembled component and equipment after finishing. As part of the plan, a schedule for stage and final inspection within the parameters of the delivery schedule shall be furnished. The Purchaser's engineer or its nominated representative shall have free access to the manufacturer's/subsupplier's works to carry out inspections.

15.0 MINIMUM TESTING FACILITIES

Bidder shall have adequate in house testing facilities for carrying out all routine tests & acceptance tests as per relevant International / Indian standards

| | Initiator | | Approver | | |
|--|-----------|--|----------|--|--|
|--|-----------|--|----------|--|--|

| | TP CENTF | TP CENTRAL ODISHA DISTRIBUTION LIMITED, ODISHA | | |
|----------------|---------------------------|--|--------------|--|
| | TECHNICAL SPECIFICATION | | | |
| Document Title | Specification for 11KV 40 | Specification for 11KV 400 AMP AB SWITCH | | |
| Document No. | | Eff. Date: | | |
| Revision No. | 00 | | Page 5 of 12 | |
| Prepared By | Reviewed By | Approved By | Issued By | |

16.0 MANUFACTURING ACTIVITIES

The successful bidder will have to submit the bar chart for various manufacturing activities clearly elaborating each stage, with quantity. This bar chart should be in line with the Quality assurance plan submitted with the offer. This bar chart will have to be submitted within 15 days from the release of the order.

17.0 SPARES, ACCESSORIES AND TOOLS

Not applicable.

18.0 DRAWINGS

Following drawings & documents shall be prepared based on Purchaser's specifications and statutory requirements with complete BOM and shall be submitted with the bid:

- a) General description of the equipment and all components including brochures
- c) General arrangement drawings
- d) Type Test Certificates.
- g) Experience List
- h) Manufacturing schedule and test schedule.

After the contract, four (4) copies of the drawings, drawn to scale, describing the equipment in detail shall be forwarded for approval and shall subsequently provide four (4) complete sets of final drawings, one of which shall be auto positive suitable for reproduction, before the dispatch of the equipment. Soft copy (Compact Disk CD) of all the drawing, test certificates shall be submitted after the final approval of the same to the purchaser.

Following Drawings/Documents shall be submitted after the award of the contract: Drawings/documents to be submitted after the award of the contract:

| S.No | Description | For | For Review | Final |
|------|--|--------------|--------------|--------------|
| | | Approval | Information | Submission |
| 1 | Technical Parameters | \checkmark | | \checkmark |
| 2 | General Arrangement drawings | \checkmark | | \checkmark |
| 3 | Manual/Catalogues/drawings | | $\sqrt{}$ | |
| 4 | Installation Instructions (if any) | | \checkmark | $\sqrt{}$ |
| 5 | QA &QC Plan | √ | V | √ |
| 6 | Routine, Acceptance & Type Test Certificates | \checkmark | $\sqrt{}$ | $\sqrt{}$ |

All the documents & drawings shall be in English language.

19.0 SCHEDULE OF DEVIATIONS

SCHEDULE OF DEVIATIONS (TO BE ENCLOSED WITH TECHNICAL BID)

All deviations from this specification shall be set out by the Bidders, clause by Clause in this schedule. Unless specifically mentioned in this Schedule, the tender shall be deemed to confirm the purchaser's specifications:

| S.No | Clause No. | Details of deviation with justifications |
|------|------------|--|
|------|------------|--|

| Initiator | | Approver | |
|-----------|--|----------|--|
|-----------|--|----------|--|

| | TP CENTRAL ODISHA DISTRIBUTION LIMITED, ODISHA TECHNICAL SPECIFICATION | | | |
|----------------|--|--|--------------|--|
| | | | | |
| Document Title | Specification for 11KV | Specification for 11KV 400 AMP AB SWITCH | | |
| Document No. | | Eff. Date: | | |
| Revision No. | 00 | | Page 6 of 12 | |
| Prepared By | Reviewed By | Approved By | Issued By | |

We confirm that there are no deviations apart from those detailed above.

| Seal of the Company: | | Signature |
|----------------------|--|-----------|
|----------------------|--|-----------|

Designation

20. GUARANTEED TECHNICAL PARTICULARS:

The technical particulars as specified in the IS shall be guaranteed and a statement of guaranteed particulars shall be furnished along with the tender.

| Initiator | | Approver | |
|-----------|--|----------|--|
|-----------|--|----------|--|

| | TP CENTRAL ODISHA DISTRIBUTION LIMITED, ODISHA | | | | | |
|-------------------------|--|-------------|--------------|--|--|--|
| TECHNICAL SPECIFICATION | | | | | | |
| Document Title | Specification for 11KV 400 AMP AB SWITCH | | | | | |
| Document No. | | Eff. Date: | | | | |
| Revision No. | 00 | | Page 7 of 12 | | | |
| Prepared By | Reviewed By | Approved By | Issued By | | | |

A.B. Switches (11 KV 400A, 3 Pole, 50 Hz) (SINGLE BREAK) – (IS-9920-Latest Amnd.)

| SI. No. | Particulars | | Desired value Bidders of 11KV, 400 A, 3Pole | |
|------------|---|----|---|----|
| 1 | Maker's Name and country or origin | | To be specified by the bidder | |
| 2 | Type of Switch | | Rotating Type | |
| 3 | Suitable for mounting | | Horizontal only | |
| 4 | Number of supporting post insulator per Phase | | 2 Nos , 12 KV Post Insulator per phase as per ISS-2544 / 1973 | .0 |
| 5 | Post Insulator. | | | |
| а | Maker's name & country of origin | | To be specified (as per CPRI Test Report) | |
| b | Type of cementing | | Original cemented only & as per ISS - 2544 / 1973 & relevant IEC | |
| С | One minute power frequency with stand voltage Dry | | 35 KV RMS | |
| d | One minute power frequency withstand voltage Wet | | 35 KV RMS | |
| е | Visible discharge voltage | | 9 KV RMS | |
| f | Dry Flashover Voltage | | 55 KV r m s | |
| g | Power frequency puncture with stand voltage | | 1.3 times of actual dry flash over Voltage | |
| h | Creepage distance | | 330 mm minimum (ISS-2544/1973 & relevant IEC) | |
| 6 | Impulse with stand voltage for positive and negative polarity (1.2 / 50) micro second wave) | 1 | | |
| а | Across the isolating distance | | 85 KV (Peak) | |
| b | To earth & between poles | 40 | 75 KV (Peak) | |
| 7 | One minute power frequency with stand voltage | | | |
| а | Across the isolating distance | | 32 KV (RMS) | |
| b | To earth and between poles | | 28 KV (RMS) | |
| 8 | Rated normal current and rated frequency | | 400 Amps , 50 Hz | |
| 9 | Rated short circuit making capacity | | 25 KA (RMS) | |
| 10 | Rated short time current | | 16 KA (RMS) | |
| 11 | Rated peak withstand current | | 40 KA (Peak) | |
| 12 | Rated mainly active load breaking capacity | | 10 KAmp (RMS) | |
| 13 | Rated Transformer off load breaking capacity | | 6.3 Amp (RMS) | |
| 14 | Rated line charging breaking capacity | | 2.5 Amps (RMS) | |

| Initiator | Approver | |
|-----------|----------|--|

| | TP CEN | TP CENTRAL ODISHA DISTRIBUTION LIMITED, ODISHA | | | | |
|----------------|--|--|--------------|--|--|--|
| | TECHNICAL SPECIFICATION | | | | | |
| Document Title | Specification for 11KV 400 AMP AB SWITCH | | | | | |
| Document No. | Eff. Date: | | | | | |
| Revision No. | 00 | | Page 8 of 12 | | | |
| Prepared By | Reviewed By | Approved By | Issued By | | | |

| SI. No. | Particulars | Desired value 11KV, 400 A, 3Pole | Bidders offer |
|------------|--|--|---------------|
| 15 | Rated Cable Charging Breaking Capacity | 10 KAmp, (rms) | |
| 16 | Minimum clearance between adjacent phases | | |
| а | Switch Closed (centre to centre) | 760 mm | |
| b | Switch opened (center / edge of blade) | 380 mm | |
| 17 | Temperature rise (Shall not exceed the maximum limit as specified below at an ambient temperature not exceeding in 40 ° C | 40 ° C | |
| а | Copper contacts in air | 65 ° C | |
| b | Terminal of switch intended to be connected to external conductor by bolts | 50 ° C | |
| 18 | Vertical Clearance from top of Insulator cap to mounting channel | 254 mm (minimum) | |
| 19 | Type of contact | a) Self aligned, high pressure jaw type fixed contacts of electrolytic copper of size 80 mm x 50 mm x 8 mm duly silver plated. Each contact should be revetted with three nos. Copper rivets with a bunch (minimum 3 mm thick) consisting of copper foils, each may vary from 0.15 mm to 0.25 mm. These total thickness of copper foils per jaw should be 8 mm. Jaw assemblies are to be bolted through stainless steel bolts and nuts with stainless steel flat and spring washer. | |
| | | b) Solid rectangular blade type moving contact of electrolytic copper size 220 mm x 50 mm x 8mm duly silver plated ensuring a minimum deposit of 10 micron of silver on copper contacts or as may be prescribed under relevant ISS / IEC. | |
| | G C | c) Pressure spring to be used in jaw contacts shall be phosphorous bronze having 8 nos. of turn x 28 mm height x 14.4 mm diameter with 14 SWG wire (minimum Six nos. springs shall be used) | |

| Initiator | Approver | |
|-----------|----------|--|

| | TP CEN | TP CENTRAL ODISHA DISTRIBUTION LIMITED, ODISHA | | | | |
|----------------|--|--|--------------|--|--|--|
| | TECHNICAL SPECIFICATION | | | | | |
| Document Title | Specification for 11KV 400 AMP AB SWITCH | | | | | |
| Document No. | | Eff. Date: | | | | |
| Revision No. | 00 | | Page 9 of 12 | | | |
| Prepared By | Reviewed By | Approved By | Issued By | | | |

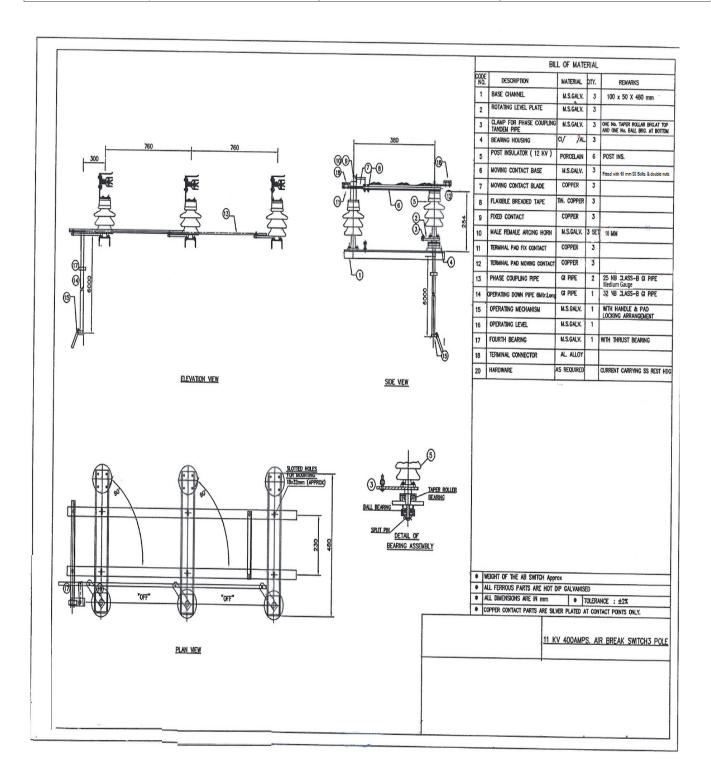
| SI. | Particulars | Desired value | Bidders offer | | |
|-----|--------------------------|---|----------------|--|--|
| No. | r unitodial o | 11KV, 400 A, 3Pole | Biddel's silei | | |
| 20 | Terminal Connector | Terminal connectors for both movable and fixed should be of copper flats of same size similar to that of moving contact blades (minimum 95 % copper composition). The fixed connector shall of size 80 mm x 50 x 8 mm and the size of movable connector shall be size 80 mm x 50 x 8 mm with machine finishing duly silver plated with 2 nos. of 14 mm brass bolts, nuts, plain washers & brass spring washers should be provided along with 2 nos solder less bimetallic sockets for each connector suitable up to 55-80 Sq.mm conductor | | | |
| 21 | Moving Contact | Movable contact is to be supported by galvanised angle of 50 x 50 x 5 mm in each phase and the moving contact are to be bolted through 2 nos stainless steel bolts and nuts with suitable stainless steel flat and spring washers. | | | |
| 22 | Galvanization | a) Iron parts shall be dip galvanized as per IS – 2633 / 1972 (b) The pipe shall be galvanized as per IS – 4736 / 1968. | | | |
| 23 | Details of Phase | (a) Coupling Rod :- 25 mm nominal bore G.I. pipe medium guage (b) Operating Rod :- 32 mm nominal bore G.I. pipe medium gauge single length 6 mtrs | | | |
| | Nominal Bore (GI Pipe) | O.D Diameter Thickness Max Min | | | |
| а | 25 mm | 34.2 mm 33.3 mm 3.25 mm 42.9 mm 42 mm 3.25 mm | | | |
| b | 32 mm | | | | |

| Initiator | Approver | |
|-----------|----------|--|

| | TP CENTRAL ODISHA DISTRIBUTION LIMITED, ODISHA TECHNICAL SPECIFICATION | | |
|----------------|--|-------------|---------------|
| | | | |
| Document Title | Specification for 11KV 400 AMP AB SWITCH | | |
| Document No. | | | Eff. Date: |
| Revision No. | 00 | | Page 10 of 12 |
| Prepared By | Reviewed By | Approved By | Issued By |

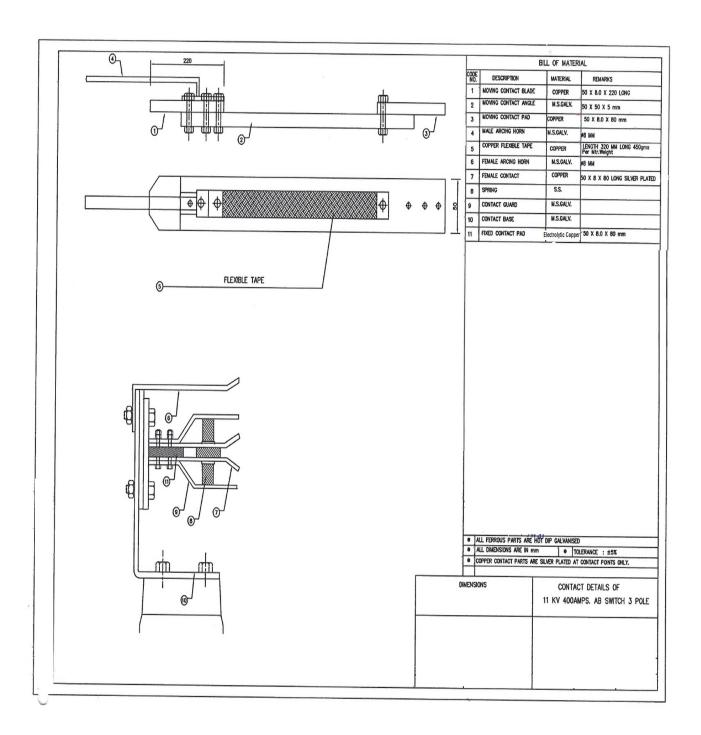
| SI. No. | Particulars | Desired value 11KV, 400 A, 3Pole | Bidders offer |
|------------|-------------------------------------|--|---------------|
| C | Arcing Horn | 10 mm dia G.I. Rod with spring assisted operation | |
| d | Force of fixed contact spring | 50 lbs to 75 lbs | |
| е | Copper braided flexible topes | 320 mm length of flexible electrolytic copper tape or braided chord (with tin coated) having minimum weight 450 gms per meter and both ends shall be crimped with copper sockets through brass bolts and nuts with brass flat washers. Two nos of suitable copper sockets shall be used at both the ends. The minimum no. of flexible wires should be 1536 of 36 SWG for each flexible chord | |
| f | Quick break device | Lever mechanism | |
| g | Bearings | 4 nos. self lubricated bearing to be provided with grease nipple including 4 th bearing being a thrust bearing | |
| h | Locking arrangement | Pad Locker & Key arrangement at both 'ON' & 'OFF' position | |
| i | Earth Terminal | To be provided at Base Channels | |
| j | Eye bolt | The eye bolt shall be longer with 75 mm thread. | |
| 24 | Supporting Channels | 100 mm x 50 mm M.S. Channel hot deep (Galvanised) | |
| 25 | Weight of each pole complete (Kg) | To be specified by the Bidder | |
| | | | |

| | TP CENTRAL ODISHA DISTRIBUTION LIMITED, ODISHA TECHNICAL SPECIFICATION | | |
|----------------|--|-------------|---------------|
| | | | |
| Document Title | Specification for 11KV 400 AMP AB SWITCH | | |
| Document No. | | | Eff. Date: |
| Revision No. | 00 | | Page 11 of 12 |
| Prepared By | Reviewed By | Approved By | Issued By |

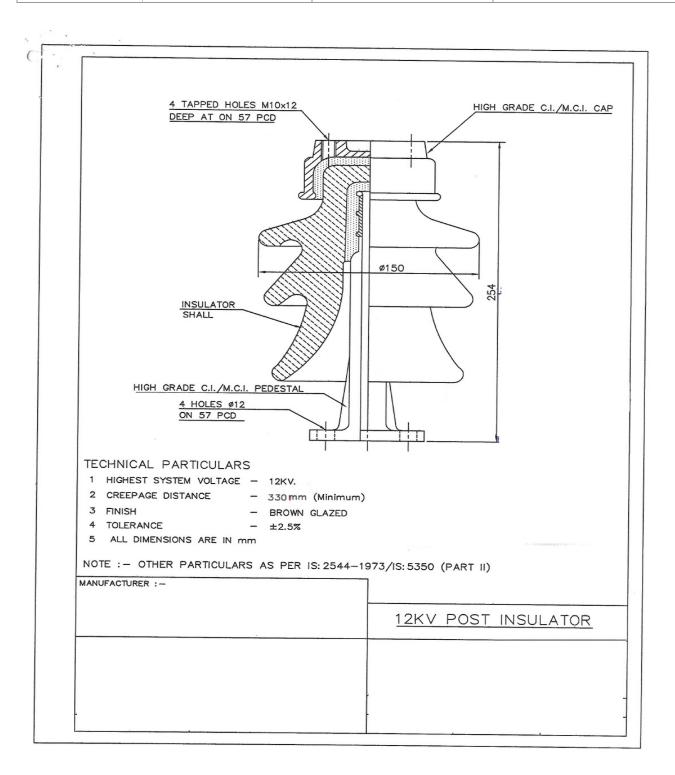


| Initiator | Approver | |
|-----------|----------|--|

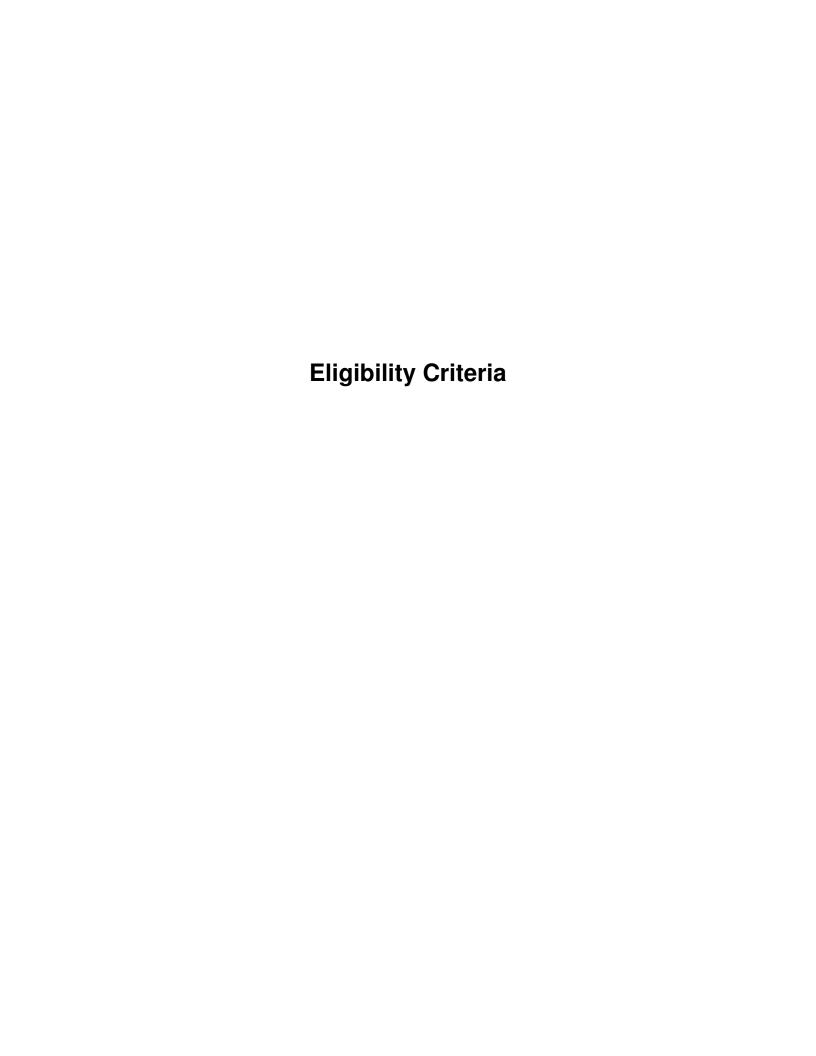
| | TP CENTRAL ODISHA DISTRIBUTION LIMITED, ODISHA TECHNICAL SPECIFICATION | | |
|----------------|--|-------------|---------------|
| | | | |
| Document Title | Specification for 11KV 400 AMP AB SWITCH | | |
| Document No. | | | Eff. Date: |
| Revision No. | 00 | | Page 12 of 12 |
| Prepared By | Reviewed By | Approved By | Issued By |



| | TP CENTRAL ODISHA DISTRIBUTION LIMITED, ODISHA TECHNICAL SPECIFICATION | | |
|----------------|--|-------------|---------------|
| | | | |
| Document Title | Specification for 11KV 400 AMP AB SWITCH | | |
| Document No. | | | Eff. Date: |
| Revision No. | 00 | | Page 13 of 12 |
| Prepared By | Reviewed By | Approved By | Issued By |



| Initiator | Approver | |
|-----------|----------|--|



The bidder should have an average annual turnover of Rs 7.5 Cr in last 3 financial years. Copy of audited P&L Account to be submitted in this regard.

The bidder should have supplied at least 1000 Isolators of 11kV or higher rating during last three years. Copy of work order / completion certificate to be submitted in this regard.

Performance Certificates for 1 year satisfactory performance from at least 3 reputed companies. The work against these issued certificates should be completed in last five years from the date of bid submission. In case the bidder has a previous association with TPCODL for similar products and services, the performance feedback for that bidder by TPCODL's User Group shall only be considered irrespective of performance certificates issued by any third organization.

Bidder should have own manufacturing facility to manufacture isolator of same or higher rating. Bidder must submit undertaking in this regard.

Bidder should have the In-house testing facilities for acceptance test as per TPCODL specifications. Bidder must submit undertaking in this regard.